Cross-cutting analysis on GHG and air pollution policies and measures (PaMs)



Table of content

- Introduction
- PaMs reported under NEC
- Comparison between NECD and MMR PaMs



Inventories are the baseline for policy

- Inventories + projections --> policy
- Inventories provide the basic metric for tracking policy effectiveness
- Inventory improvements allow us to see policy effects
- Ideally AQ policies are coherent with GHG policies



Reporting Policies and Measures (PaMs) under the NEC Directive

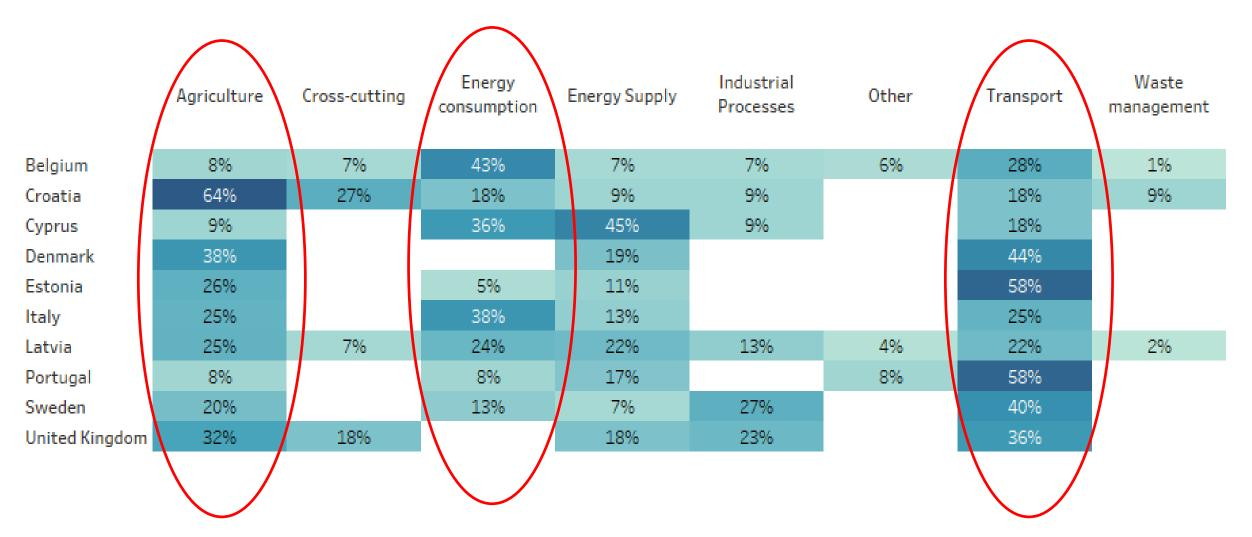


Air Pollution PaMs have a narrow scope

- Additional measures to meet emission reduction commitments
- Potentially more in NAPCPs
- 1st April 2019 first reporting
- 11* countries have reported by 13/5 (+1 outside webtool)

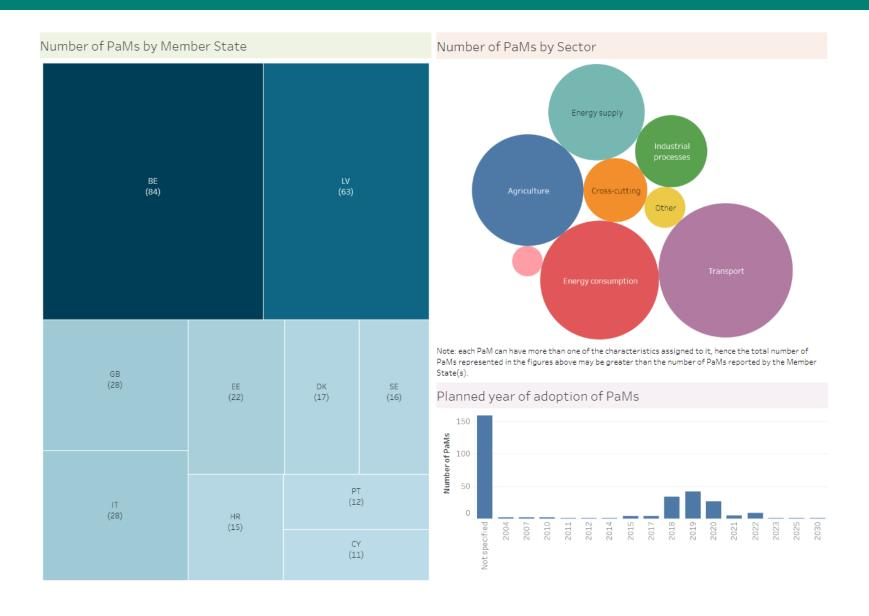


Reported PaMs – Which are the focus?



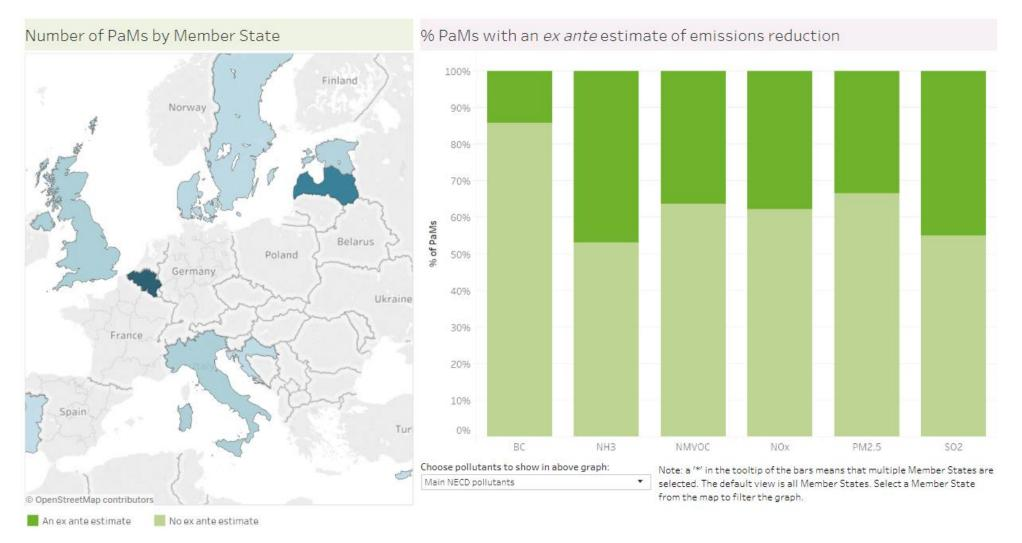


NECD PaMs Dataviewer





NECD PaMs Dataviewer





NECD PaMs Dataviewer

Additional air pollutant PaMs related to agriculture considered under the NECD

This sheet presents summary information reported through Table 2.6.4 of the Commission Implementing Decision 2016/1522, concerning additional details of the measures from Annex III Part 2 to Directive (EU) 2016/2284 targeting the agricultural sector to comply with emission reduction commitments.

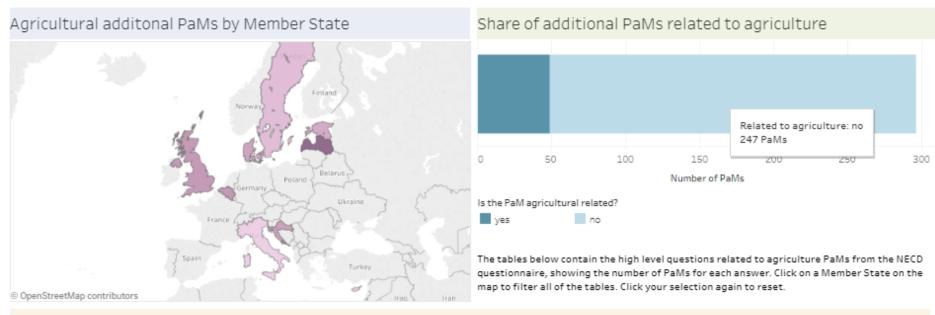


Table 2.6.4 A - Measures to control ammonia emissions

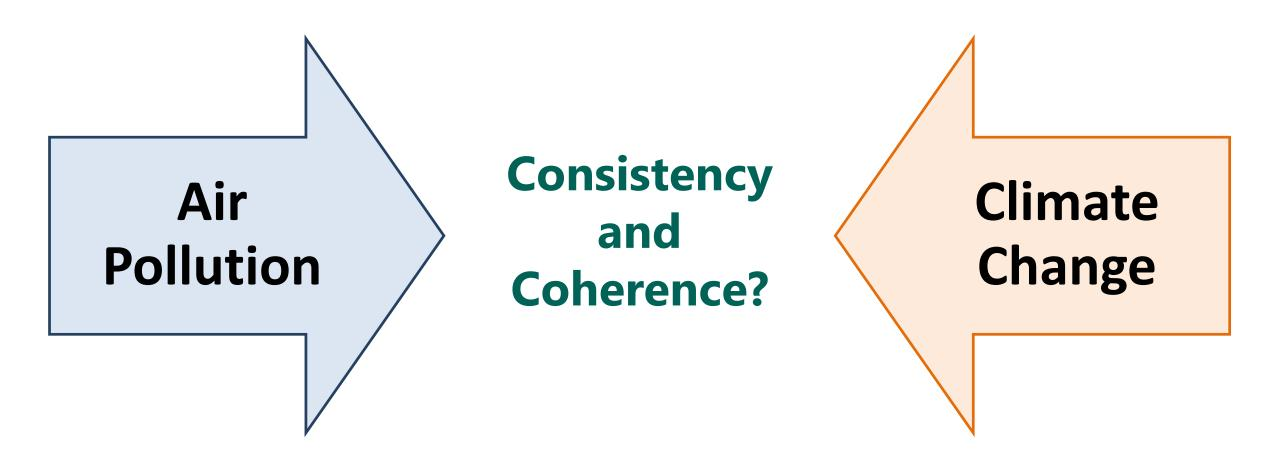
Member State	Establishment of national advisory code to control ammonia?	Establishment of national nitrogen budget?	Prohibit use of ammonium carbonate fertilisers?	Reduce emissions from inorganic fertilisers?	Reduce ammonia emissions from livestock manure?	
Belgium	no	no	no	no	no	1
					yes	4
				yes	no	1
					yes	1
Croatia	no	no	no	no	no	6
Cyprus	yes	no	no	yes	yes	1



Comparison between Air Pollution and Climate Change Mitigation Policies



Air Pollution vs. Climate Change Mitigation





Comparing NECD and MMR Reporting

Tame of Dona	Reporting requirement			
Type of PaM	MMR	NECD		
Historic (expired)	Detailed information through the webtool where relevant	Not required		
Active (implemented)	Detailed information through the webtool	Within the NAPCP (usually PDF file). No requirement to report individually or in detail.		
Selected for adoption	Not required	Detailed information through the webtool		
Considered but not selected for adoption	Not required	Detailed information through the webtool		
Adopted or planned for implementation	Detailed information through the webtool	Optional reporting through webtool		

Methodology to assess NECD and MMR PaMs

Step 1 – assess NECD PaMs

Step 2 – map the mandatory data fields

Step 3 – analyse common data fields



Methodology to assess NECD and MMR PaMs

 Step 4 – map the optional data fields to assess potential for analysis

 Step 5 – review NAPCPs for potential further analysis

Step 6 – identify good practice in NAPCP reporting



Methodology to assess NECD and MMR PaMs

New data available for analysis

 Plan to assess coherence of Air Pollution and GHG PaMs, but structural differences mean small crossover

Opportunities to improve analysis by using optional reporting fields