

2019 ERMES PLENARY MEETING

German roadmap on transport emissions

Dr. Christiane Vitzthum von Eckstädt

Section I 2.2

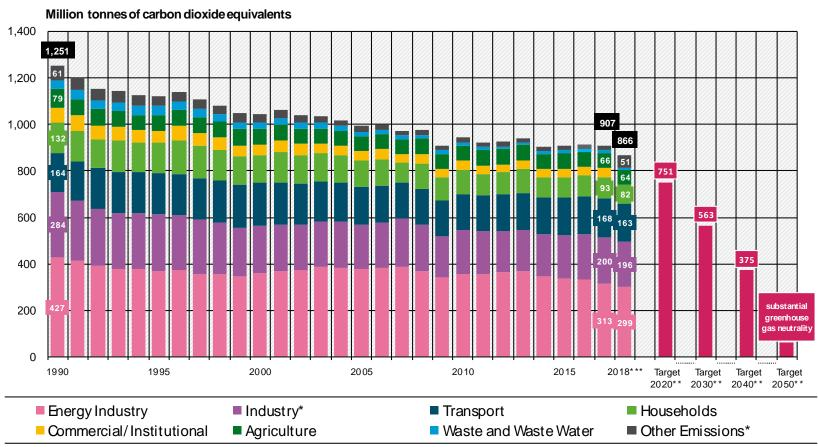
"Pollution Abatement and Energy Saving in Transport"

Outline

- 1 TOTAL GHG EMISSIONS IN GERMANY
- 2 GHG EMISSIONS IN THE TRANSPORT SECTOR IN GERMANY
- 3 SHARES OF POLLUTANT EMISSIONS IN GERMANY
- 4 GERMAN GOVERNMENT'S CLIMATE ACTION PROGRAMME 2020
- 5 RESEARCH PROJECTS "EMISSION MEASUREMENTS" AT UBA.DE

Total GHG Emissions in Germany

Emission of greenhouse gases covered by the UN Framework Convention on Climate



Emissions by UN reporting category, without land use, land use change and forestry

Source: Cerman Environment Agency, National Inventory Reports for the German Greenhouse Gas Inventory 1990 to 2017 (as of 01/2019) and estimate for 2018 from UBA Press Release 09/2019 (corrected)

^{*} Industry: Energy and process-related emissions from industry (1.A.2 & 2);

Other Emissions: Other combustion (rest of CRF 1.A.4, 1.A.5 military) & fugitive emissions from fuels (1.B)

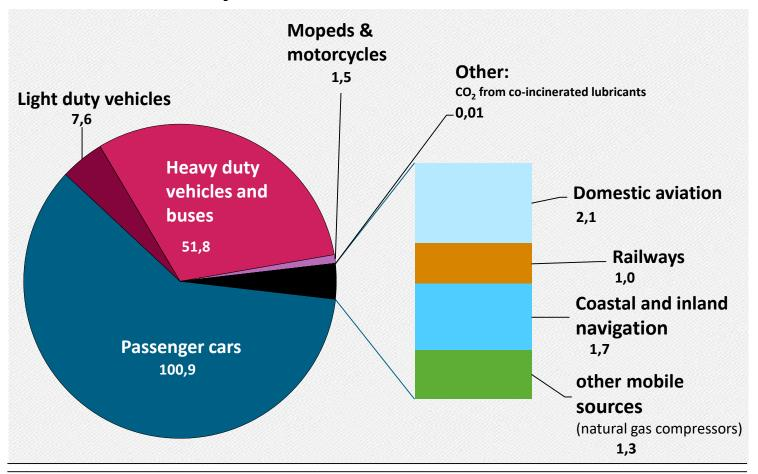
^{**} Targets 2020 to 2050: Energy Concept of the German Federal Government (2010)

^{***} Short-term forecast for 2018, emissions from commerce, trade & services contained in Other Emissions

GHG Emissions in the Transport Sector in Germany

Greenhouse gas emissions from the CRF category Transport in Germany

for 2017, by sub-εategory (in Mio. t CO₂-equivalent)

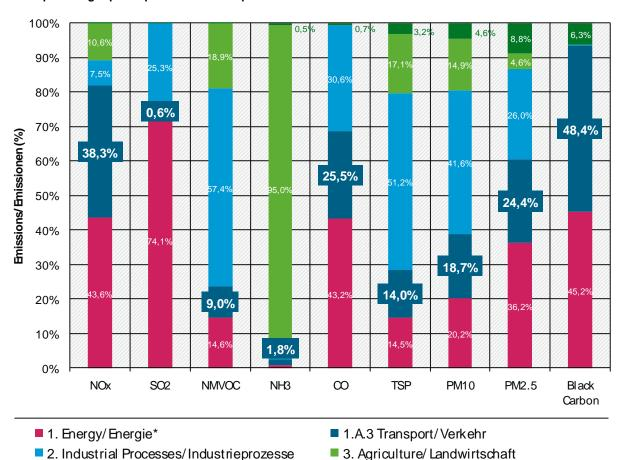


Source: German Environment Agency: National Greenshouse Gas Inventory 1990-2017

Shares of Pollutant Emissions in Germany

Contribution of NFR categories to the emissions/ Anteile der NFR-Kategorien an den Emissionen

2017 percentages per air pollutant / Anteile pro Luftschadstoff für 2017



5. Waste/Abfall
w/o Transport / ohne Verkehr (1.A.3)

Quelle: German Emission Inventory (15.02.2019)

German Government's Climate Action Programme 2020

→ MAKING FREIGHT TRANSPORT CLIMATE-FRIENDLY

- HDV toll and basing it on energy efficiency classes
- Funding program for (i) energy-efficient commercial vehicles, (ii) combined transport
- <u>rail freight transport</u>: systematic upgrade of rail infrastructure, lowering track access charges, upgrading the rail network to accommodate the use of 740-metre freight trains, electrification of additional routes, and digitalisation and automation to increase the productivity and quality
- <u>inland waterway transport</u>: grants for inland shipping enterprises for sustainable modernisation of inland vessels with the focus on lower emission diesel engines

→ MAKING PASSENGER TRANSPORT CLIMATE-FRIENDLY

- Strengthening public transport (funding of 8.2 billion euros)
- Promotion of alternative drives systems in local public transport (electric, hybrid and fuel cell drives)
- Strengthening cycling and walking providing money to creating a safe, appropriate cycling infrastructure by building cycle paths on trunk roads and upgrading tow paths along federal waterways to make them suitable for cycling)
- Car-Sharing Act (1 September 2017, creates the conditions for municipalities to put in place appropriate preferential arrangement)

German Government's Climate Action Programme 2020

→ INCREASING THE USE OF ELECTRIC DRIVES

- Tax incentives for electric mobility since 2016 (for private and public transport sector)
- A purchase bonus for electric vehicles including fuel cell and plug-in hybrid vehicles (4,000 euros for FEV, 3,000 euros PHEV)
- Funding for the further expansion of charging infrastructure

→ INTRODUCING CROSS-CUTTING MEASURES IN THE TRANSPORT SECTOR

tax concessions for CNG/LNG & LPG vehicles beyond 2018

→ PUTTING MITIGATION MEASURES IN PLACE IN AIR TRANSPORT

- Single European Sky (SES)
- CO₂ standard for aircraft
- Carbon Offsetting and Reduction Scheme for International Aviation (CORSIA)

→ SUPPORTING CLIMATE ACTION IN INTERNATIONAL MARITIME TRAFFIC

Monitoring and reporting

Research Projects "Emission Measurements" at UBA.DE

REMOTE SENSING

- 36 month term (2018 2021)
- Two different measurement technologies (EDAR top-down; OPUS cross-road)
- 20 days of measurement per instrument in one city starting autumn 2019
 - Evaluation of all aspects to use data for HBEFA
 - Feasibility study for local authorities
 - Comparing RS data with associated air quality measurements

EMISSION MEASURING PROGRAM

- 4 years term (2017-2021), to be renewed
- Measuring pollutants and CO₂ on PC, LDV and HDV with PEMS and Chassis dynamometer
- Assignments on demand (at most 5 vehicles per category),
 - Emission data collection for annual emission reporting HBEFA, e.g. software update impact



Thank you for your attention

Dr. Christiane Vitzthum von Eckstädt

Christiane.VitzthumVonEckstaedt@uba.de

www.umweltbundesamt.de

